

# FireProtect 2 (CO) Jeweller

Wireless fire detector with CO sensor. Features a built-in siren for alarms and events notification. Operates as part of the Ajax system or without pairing with an Ajax hub.





Find the detailed information on the device at:



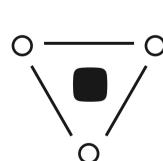
support.ajax.systems/en/manuals/fireprotect-2-co/



The device is available in two versions: with replaceable or sealed batteries. The name of a detector with replaceable batteries contains the RB mark, and with sealed batteries -SB.

- FireProtect 2 RB (CO) Jeweller
- FireProtect 2 SB (CO) Jeweller

# Key features



Advanced hardware and software

- 1. An interconnected alarm of all fire detectors at the facility in 20 seconds
- 2. Built-in siren with a volume of 85 dB at a distance of 3 meters
- 3. Ability to operate autonomously without an Ajax hub
- 4. 10 years of operation with sealed batteries, and up to 7 years with replaceable batteries



Easy to install and configure

- 1. SmartBracket mounting panel with the ability to align the detector after installation
- 2. Remote control and configuring via Ajax apps
- 3. Pairing with the Ajax hub via QR code



## Operating principle



A built-in chemical sensor with a service life of at least 10 years is responsible for detecting a dangerous concentration of carbon monoxide in FireProtect 2.


Carbon monoxide (CO) is a colourless, tasteless, and odourless gas produced due to incomplete fuel combustion in automobile engines and heating appliances that use coal or other natural fuels.

For example, it can be made by fireplaces, boilers, or heating systems. In airtight or closed rooms with poor ventilation, life-threatening concentrations of carbon monoxide can accumulate.

#### Interconnected fire detectors alarms

The detector supports interconnected fire alarms. The feature activates built-in sirens of all Ajax fire detectors at the facility if at least one of them is triggered. In case of a fire, this allows alerting as many people as possible.

FireProtect 2 detectors have an improved interconnected fire alarm algorithm that activates all fire detectors' sirens within 20 seconds. The function is available only when detectors operate with the hub.



# Operation without a hub



FireProtect 2 detectors can be used without pairing to an Ajax hub. In this case, the detector notifies about fire alarms with a built-in siren and LED indication, and does not send a notification to the user's smartphone, Ajax Translator, or PRO Desktop.

## Manual and automatic testing

FireProtect 2 regularly checks the status of batteries and a built-in CO sensor. If a malfunction is detected, the hub will notify users and the monitoring station instantly. And the detector will turn on the light and sound alert by the built-in siren and LEDs. All detector states can be checked at any time in Ajax apps.

The detector supports manual testing mode. It is activated by pressing the device's front panel. The front panel has a mechanical button, which can be pressed either manually or with a floor mop. During the test, the built-in siren and testing of the sensor are run. This allows the installer to test the device at any time and to demonstrate to the customer the light and sound indication of the detector in case of the alarm.

## Autonomous operation

FireProtect 2 (CO) is available in two versions: with replaceable or sealed batteries. Detectors with replaceable batteries operate for up to 7 years with pre-installed CR123A batteries. After discharge, the batteries can be replaced with new ones. The model with sealed lithium batteries operates for at least 10 years. After the batteries are discharged, the detector should be replaced with a new one.






**Jeweller** is a radio protocol for fast and reliable two-way communication between hubs and connected devices. The protocol provides a wireless radio communication range with FireProtect 2 up to 1,700 meters. This communication range allows you to install detectors even on large-scale objects.

Jeweller is responsible for transmitting alarms and events. The radio protocol also provides an interconnected fire detectors alarm activation within 20 seconds in a system with any number of FireProtect 2. Thanks to Jeweller, users and the monitoring station can always see the current status of detectors in Ajax apps.



## Quick pairing and installation



There is no need to disassemble the detector during installation. With an improved SmartBracket panel, an installer can effortlessly fix the detector on ceilings and level it at 90° angles after mounting. The Ajax apps help quickly make the device a part of the system. And it can always be reconfigured remotely without site visits.

# Technical specifications

Communication
with the hub or range
extender

Jeweller communication technology

Frequency bands
866.0-866.5 MHz
868.0-868.6 MHz
868.7-869.2 MHz
905.0-926.5 MHz
915.85-926.5 MHz
921.0-922.0 MHz
Depends on the region of sale.

Maximum effective radiated power (ERP) up to 20 mW

Communication range up to 1,700 m ln an open space.

Compatibility

Hub Plus
Hub 2 (2G)
Hub 2 (4G)
Hub 2 Plus
Hub Hybrid (2G)
Hub Hybrid (4G)

Range extenders
ReX
ReX 2



Compliance with regulations	EN 50291-1:2018	Carbon monoxide (CO) detection	Sensitive element chemical CO sensor
			<ul> <li>CO alarm</li> <li>50 ppm (0.005%) in no more than 90 minutes</li> <li>100 ppm (0.01%) in no more than 40 minutes</li> <li>300 ppm (0.03%) in no more than 3 minutes</li> </ul>
			Sensor service life 10 years
Additional features	Built-in siren volume of 85 dB	Anti-sabotage protection	Tampering alarm
	at a distance of 3 meters		Protection against spoofing
	Interconnected fire alarm All fire detectors		device authentication
	in the system turn on built-in sirens if at least one of the detectors registers an alarm. The interconnected alarm is activated after no more than 20 seconds.  LED indication green is a power		Detection of communication failure within 15 minutes The time to detect communication loss depends on the number of undelivered data packages setting (specified in the Jeweller or Jeweller/ Fibra settings). The polling
	indication Lights up once every minute.  yellow is an indication of malfunctions Lights up when malfunctions		interval is fixed at 300 seconds.
	are detected. For example, in the case of discharged batteries.		



#### Additional features

red is an indication of fire alarms

Lights

up when the detector detects a fire alarm.

Button on the front panel of the detector

In normal mode, when pressed, it starts the detector test.

In the event of an alarm or malfunction, the pressing turns off the detector sound notification.

#### Power supply

**RB** version

2 replaceable CR123A batteries

Up to 7 years of battery life.

SB version

2 sealed lithium batteries

10 years of battery life.

# Enclosure and installation

#### Dimensions

43.5 x 86 x 86 mm

#### Weight

147 g

For RB version.

143 g

For SB version.

Operating temperature

range

from 0°C to +50°C

Operating humidity

up to 80%

**Protection class** 

IP20

Colours

Black

White

Complete set

**RB** version

FireProtect 2 RB (CO)

Jeweller

SmartBracket mounting

panel

Installation kit

2 × CR123A batteries

Pre-installed.

Quick start guide

SB version

FireProtect 2 SB (CO)

Jeweller

SmartBracket mounting

panel

Installation kit

Quick start guide

