





# FireProtect 2 (Heat/Smoke) Jeweller

Wireless fire detector with smoke and heat sensors. Features a built-in siren for alarms and events notification. Operate as part of the Ajax system or without pairing an Ajax hub.





Find the detailed information on the device at:



support.ajax.systems/en/manuals/fireprotect-2-heat-smoke/



The device is available in two versions: with replaceable or sealed batteries. The name of a detector with replaceable batteries contains the RB mark, and with sealed batteries -SB.

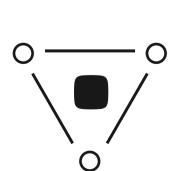
- FireProtect 2 RB (Heat/Smoke) Jeweller
- FireProtect 2 SB (Heat/Smoke) Jeweller

# Key features



Accurate detection of threats

- 1. HazeFlow 2 smoke detection algorithm to filter false alarms
- 2. Dual-spectrum optical sensor ignores vapour and water steam
- 3. Maintenance-free smoke chamber that does not require regular clean-ups




Advanced hardware and software

- 1. An interconnected alarm of all fire detectors at the facility in 20 seconds
- 2. Built-in siren with a volume of 85 dB at a distance of 3 meters
- 3. Ability to operate autonomously without an Ajax hub
- 4. 10 years of operation with sealed batteries, and up to 7 years with replaceable batteries

- (( Easy to install and configure
- 1. SmartBracket mounting panel with the ability to align the detector after installation
- 2. Remote control and configuring via Ajax apps
- 3. Pairing with the Ajax hub via QR code

## Operating principle



#### Smoke detection

FireProtect 2 detects smoke and does not react to water vapour thanks to a dual-spectrum optical sensor with blue and infrared LEDs. LEDs emit light with different wavelengths, which allows the detector to determine the size of the volatile particles and react only to smoke.

The detector's smoke chamber is protected from dust, dirt, and insects. Even if dust enters and settles in the smoke chamber, it does not threaten or impair the detection. The optical system is designed so that non-volatile particles or insects cannot be in two beams simultaneously and cause a false alarm.

# Detection of a rapid temperature rise

Two built-in thermistors are responsible for the reaction to temperature rise. Thermistors are located outside the detector for faster threat detection.


If the room temperature exceeds +64°C or increases at more than 10°C within a minute, the detector recognizes this as a rapid temperature rise and raises the alarm.



### Interconnected Fire Detectors Alarms

The detector supports interconnected fire alarms. The feature activates built-in sirens of all Ajax fire detectors at the facility if at least one of them is triggered. In case of a fire, this allows alerting as many people as possible.

FireProtect 2 detectors have an improved interconnected fire alarm algorithm that activates all fire detectors' sirens within 20 seconds. The function is available only when detectors operate with the hub.



## Operation without a hub



FireProtect 2 detectors can be used without pairing with an Ajax hub. In this case, the detector notifies fire alarms with a built-in siren and LED indication but does not send a notification to the user's smartphone, Ajax Translator, or PRO Desktop.

## Manual and automatic testing


FireProtect 2 regularly checks the status of batteries and built-in sensors. If a malfunction is detected, the hub will notify users and the monitoring station instantly. And the detector will turn on the light and sound alert by the built-in siren and LEDs. All detector states can be checked at any time in Ajax apps.

The detector supports manual testing mode. It is activated by pressing the device's front panel. The front panel has a mechanical button, which can be pressed either manually or with a floor mop. During the test, the built-in siren and testing of sensors are run. This allows the installer to test the device at any time and to demonstrate to the customer the light and sound indication of the detector for various types of alarms.



### Autonomous operation

FireProtect 2 (Heat/Smoke) is available in two versions: with replaceable or sealed batteries. Detectors with replaceable batteries operate for up to 7 years with pre-installed CR123A batteries. After discharge, the batteries can be replaced with new ones. The model with sealed lithium batteries operates for at least 10 years. After the batteries are discharged, the detector should be replaced with a new one.





**Jeweller** is a radio protocol for fast and reliable two-way communication between hubs and connected devices. The protocol provides a wireless radio communication range with FireProtect 2 up to 1,700 meters. This communication range allows you to install detectors even on large-scale objects.

Jeweller is responsible for transmitting alarms and events. The radio protocol also provides an interconnected fire detectors alarm activation within 20 seconds in a system with any number of FireProtect 2. Thanks to Jeweller, users and the monitoring station can always see the current status of detectors in Ajax apps.

# Quick pairing and installation



There is no need to disassemble the detector during installation. With an improved SmartBracket panel, an installer can effortlessly fix the detector on ceilings and level it at 90° angles after mounting. The Ajax apps help quickly make the device a part of the system. And it can always be reconfigured remotely without site visits.



## Technical specifications

Communication
with the hub or range
extender

Jeweller communication

technology

#### Frequency bands

866.0-866.5 MHz 868.0-868.6 MHz 868.7-869.2 MHz 905.0-926.5 MHz 915.85-926.5 MHz 921.0-922.0 MHz Depends on the region of sale.

Maximum effective radiated power (ERP) Up to 20 mW

Communication range up to 1,700 m

In an open space.

Compatibility

Hubs Hub Plus Hub 2 (2G) Hub 2 (4G) Hub 2 Plus Hub Hybrid (2G) Hub Hybrid (4G)

Range extenders

ReX ReX 2

Compliance with regulations

EN 14604:2005/AC:2008 EN 50291-1:2018 Q mark

Smoke detection

Sensitive element dual-spectrum optical sensor

#### False alarms prevention

- optical sensor ignores cooking fumes and water steam
- patented smoke chamber is dustproof and impenetrable for insects
- HazeFlow 2 smoke detection algorithm to filter false alarms



Heat detection

# Sensitive element two thermistors

According to the requirements for heat A1R-class detectors of EN 54-5 tandard.

#### Heat alarm

- 10°C increase

   in temperature within
   1 minute
- exceeding +64°C

Additional features

Built-in siren
volume of 85 dB
at a distance of 3 meters

Interconnected fire alarm
All fire detectors
in the system turn
on built-in sirens if at least
one of the detectors
registers an alarm.

The interconnected alarm is activated after no more than 20 seconds.

# LED indication green is a power indication Lights up once every

minute.

yellow is an indication

# of malfunctions Lights up when malfunctions are detected. For example, in the case of discharged batteries or contamination of the smoke chamber.

# red is an indication of fire alarms

Lights up when the detector detects a fire alarm.

# Button on the front panel of the detector In normal mode, when

pressed, it starts the detector test.

In the event of an alarm or malfunction, the pressing turns off the detector sound notification.



# Anti-sabotage protection

#### Tampering alarm

# Protection against spoofing device authentication

# Detection of communication failure within 15 minutes

The time to detect communication loss depends on the number of undelivered data packages setting (specified in the Jeweller or Jeweller/Fibra settings). The polling interval is fixed at 300 seconds.

#### Power supply

#### RB version

2 replaceable CR123A batteries

Up to 7 years of battery life.

#### **SB** version

2 sealed lithium batteries

10 years of battery life.

# Enclosure and installation

#### **Dimensions**

 $124 \times 124 \times 45 \, \text{mm}$ 

#### Weight

272 g

For RB version.

#### 268.5 g

For SB version.

#### Operating temperature

range

from 0°C to +50°C

#### **Operating humidity**

up to 80%

#### **Protection class**

**IP20** 

#### Colours

Black

White

#### Complete set

#### **RB** version

FireProtect 2 RB
(Heat/Smoke) Jeweller
SmartBracket mounting

panel

Installation kit

2 × CR123A batteries

(pre-installed)Quick start guide

#### SB version

FireProtect 2 SB

(Heat/Smoke) Jeweller

SmartBracket mounting

panel

Installation kit

Quick start guide

